

A CLOSED-END FUND LISTED ON NASDAQ (TICKER: BANX)

QUARTERLY UPDATE | 1Q 2023

Disclaimers & Disclosures

Forward-Looking Statements

This presentation, and all oral statements made regarding the subject matter of this communication, contain forward-looking statements, including statements regarding the matters described in this presentation. Such forward-looking statements reflect current views with respect to future events and financial performance. Statements that include the words "should," "expect," "intend," "plan," "believe," "project," "anticipate," "seek," "will," and similar statements of a future or forward-looking nature identify forward-looking statements in this material. All such forward-looking statements involve estimates and assumptions that are subject to risks, uncertainties and other factors that could cause actual results to differ materially from the results expressed in the statements. Actual future results may differ significantly from those stated in any forward-looking statement, depending on factors such as changes in securities or financial markets or general economic conditions, the volume of sales and purchases of shares of common stock, the continuation of investment advisory, administrative and service contracts, and other risks discussed from time to time in ArrowMark Financial Corp.'s (NASDAQ: BANX) ("Fund") filings with the SEC, which are available at the SEC's website http://www.sec.gov. Any forward-looking statements speak only as of the date of this communication. The Fund undertakes no obligation to update or revise any forward-looking statements, whether as a result of new information, future events or otherwise. You are cautioned not to place undue reliance on these forward-looking statements that speak only as of the date hereof.

About ArrowMarkFinancial Corp.

ArrowMark Financial Corp. is an SEC registered non-diversified, closed-end fund listed on the NASDAQ Global Select Market under the symbol "BANX." Its investment objective is to provide shareholders with current income. BANX's primary investment objective is to provide stockholders with current income. We attempt to achieve our investment objectives through investments in preferred equity, subordinated debt, convertible securities, regulatory capital relief securities and, to a lesser extent, common equity. Together with banks, we refer to these types of companies as banking-related and intend, under normal dircumstances, to invest at least 80% of the value of our net assets plus the amount of any borrowings for investment purposes in such businesses. There is no guarantee that we will achieve our investment objective. The Fund is managed by ArrowMark Asset Management LLC ("ArrowMark").

ArrowMark Asset Management, LLC is majority owned by ArrowMark Colorado Holdings LLC ("ArrowMark Partners"). ArrowMark Partners is a registered investment adviser. ArrowMark has entered into a staffing agreement (the "Staffing Agreement") with its parent company, ArrowMark Partners and several of its affiliates. Under the Staffing Agreement, ArrowMark Partners provides experienced investment professionals to ArrowMark and provides access to their senior investment personnel. ArrowMark capitalizes on the significant deal origination, credit underwriting, due diligence, investment structuring, execution, portfolio management and monitoring of ArrowMark Partners' investment professionals.

About Destra Capital Advisors

Founded in 2008, Destra Capital Advisors LLC ("Destra") was built to help independent thought leaders achieve better wealth outcomes by sourcing the next generation of investment solutions. Destra provides secondary market services for eleven listed dosed-end funds by responding to investor inquiries, providing information about the Funds and their portfolios, assisting with communication efforts, and speaking with institutional investors and financial advisors.

Destra Capital Advisors LLC, a registered investment advisor, is providing secondary market servicing for the Fund. To learn more, visit ir.arrowmarkfinancialcorp.comor.contactDestra Capital Advisors at 877-855-3434 or BANX@destracapital.com.



ArrowMark Financial Corp. (NASDAQ: BANX) Overview

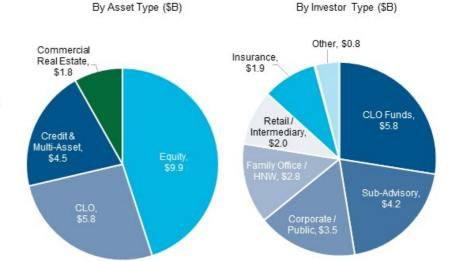
rrowMark Financial Corp. (BANX) (the "Fund") SEC registered closed-end investment management fund			
Inception Date	November 13, 2013		
Investment Objective	The Fund's primary investment objective is to provide shareholders with current income. The Fund's strategy has a focus on income generation, capital preservation, and providing risk-adjusted rates of return.		
Investment Adviser	ArrowMark Asset Management LLC ("ArrowMark") is one of the largest and longest-tenured investors in the regulatory capital relief or risk-sharing market, with a 12-year track record partnering with the leading global bank issuers.		
Investment Positioning	Meaningful floating rate assets (~83%) may position the portfolio well for rising rate environments		
History	ArrowMark Asset Management was appointed investment advisor to the Fund in February 2020. Subsequently, the Fund changed its name from StoneCastle Financial Corp. to ArrowMark Financial Corp.		
Total Assets	\$191 million		
Premium / Discount to NAV	(12.71%)		
Distribution Rate ¹ (Annualized)	8.7% with quarterly distributions		
Since Inception NAV Return ² (Annualized)	7.04%		

Data as of 3/31/2023. Past performance is no guarantee of future results. Distributions from net investment income, if any, are declared and paid quarterly. Distributions, if any, of net short-term capital gain and net capital gain (the excess of net long-term capital gain over the short-term capital loss) realized by the Fund, after deducting any available capital loss carryovers, are declared and paid to shareholders at least annually. Income distributions and capital gain distributions are determined in accordance with U.S. federal income regulations, which may differ from U.S. GAAP. These differences include the treatment of non-taxable distributions, losses deferred due to wash sales and excise tax regulations. Permanent book and tax basis differences relating to shareholder distributions will result in reclassifications within the components of net assets. *The Fund commenced operations on November 13, 2013.

ArrowMark Partners At-A-Glance

- Active investment process, driven by fundamental research and analysis
- Specialized expertise in niche credit and capacity constrained equity markets
- Manage alternative, traditional, and customized investment strategies in public and private vehicles
- · 97 employees and growing
- · 46 tenured investment professionals
- · 100% employee-owned
- Headquartered in Denver, CO with presence in California, London, and New York

\$22.0 billion in Assets Under Management¹



As of 3/31/2023. Investor type data as of 12/31/2022. ¹CRE AUM includes real estate related assets originated and/or currently managed or advised by ArrowMark or its affiliate. Other includes sovereign wealth, not-for-profit institutions, and internal capital. Firm level track record is available upon request.

Experienced, Senior Investment Team

BANX Investment Committee

Kaelyn Abrell Partner 24 Years' Experience Sanjai Bhonsle Partner 28 Years' Experience Karen Reidy Partner 34 Years' Experience

Investment Team				
Regulatory Capital Relief	Community Banking	Hedged Equity	Structured Credit	
Kaelyn Abrell 24 Years' Experience Tim Beresford 23 Years' Experience Scott Brody 13 Years' Experience Penny Tan 10 Years' Experience	Dana Staggs 20 Years' Experience AJ Somers 16 Years' Experience Andrew Schott 12 Years' Experience	Clay Freeman 19 Years' Experience	Hege Lepire 10 Years' Experience Jack Stallone 9 Years' Experience	

Restructurings / Workouts				
Sanjai Bhonsle	Dana Staggs	AJ Somers		

Team as of 3/31/2023. There can be no assurance that any particular individual will be involved in the management of any particular portfolio for any given period of time, if at all.

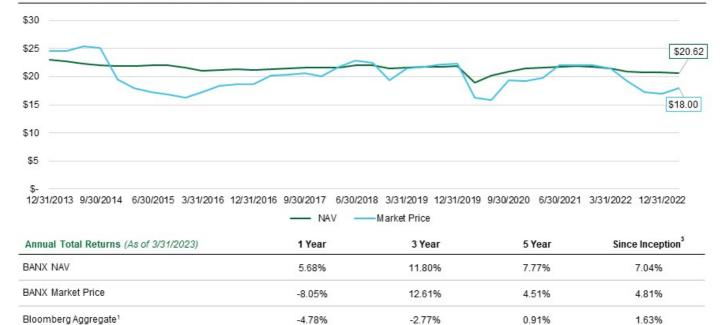
ARROWMARK FINANCIAL CORP. (BANX)



BANX has produced a relatively stable and consistent NAV from a high-quality investment portfolio

BANX Relative Value: Net Asset Value ("NAV") Benchmarked Against Market Price

2% to any one issuer. 3ArrowMark Financial Corp. commenced operations on November 13, 2013.



Bloomberg High Yield²

-3.34%

5.91%

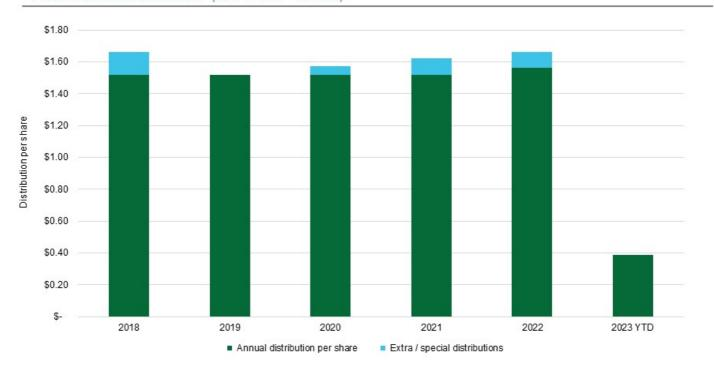
3.21%

4.04%

Data as of 3/31/2023. Past performance is no guarantee of future results. Source: BNY, ArrowMark Financial Corp. NAV calculation includes management fee and all other expenses paid by the Fund. Dividends are reinvested in accordance with the Fund's Dividend Reinvestment Plan. Market Price calculation based on share market price and reinvestment of distributions at the price obtained under the Dividend Reinvestment Plan. Total return does not include sales load and offering expenses.
Bloomberg U.S. Aggregate Bond Index ("Bloomberg Aggregate") (including interest income) covers the U.S. dollar-denominated, investment-grade, fixed-rate, taxable bond market of SEC-registered securities. The index includes bonds from the Treasury, government agency, corporate, plus mortgage- and asset-backed sectors. Bloomberg U.S. Corporate High Yield 2% Issuer Capped Index ("Bloomberg High Yield") is an index that measures the performance of high yield, non-investment grade corporate bonds, with a maximum allocation of

BANX has consistently out-earned its quarterly distribution

5 Years of Consistent Distributions1 (As of 1/1/2018 - 3/31/2023)



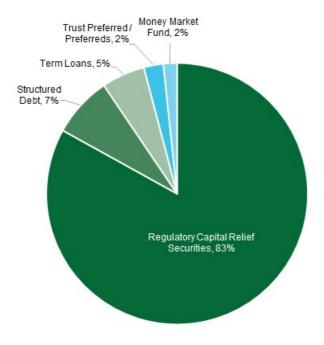
Data as of 3/31/2023. Source: ArrowMark Financial Corp. ¹Distributions from net investment income, if any, are declared and paid quarterly. Distributions, if any, of net short-term capital gain and net capital gain (the excess of net long-term capital gain over the short-term capital loss) realized by the Fund, after deducting any available capital loss carryovers are declared and paid to shareholders at least annually. Income distributions and capital gain distributions are determined in accordance with U.S. federal income tax regulations, which may differ from U.S. GAAP. These differences include the treatment of non-taxable distributions, losses deferred due to wash sales and excise tax regulations. Permanent book and tax basis differences relating to shareholder distributions will result in reclassifications within the components of net assets.

ARROWMARK FINANCIAL CORP. (BANX)

9

Meaningful floating rate assets may position the Fund well for rising rate environment

Fund Exposure (As of 12/31/2022)



Diversification does not eliminate the risk of experiencing investment loss.



What Are Regulatory Capital Relief Transactions?

Diversified Pools of Performing Collateral

- Loans and revolving lines of credit extended to investment grade and near investment grade borrowers
- Geographic, sector, and individual borrower diversification enforced by security guidelines
- Large corporates comprise the majority of historical issuance followed by small/medium enterprise, and trade finance; recent expansion to mortgage, commercial real estate, and consumer exposures

Structural Alignment

- Collateral is originated with the intention to be held on the balance sheet as part of the issuing bank's core lending book
- Issuers retain material exposure through the transaction structure, which incentivizes banks to maintain underwriting discipline

Income-Driven Returns with Low Correlation

- Performance driven by securities' floating rate coupons
- Potential downside mitigation through collateral quality and structural enhancements
- Historical returns characterized by resilience during periods of market stress and low correlation to most traditional and alternative asset classes

Effective Tool for Large, Global Bank Issuers

- Transactions are a core balance sheet optimization tool and complement other efforts to improve capital levels, adhere to internal balance sheet guidelines, and respond to ongoing regulatory changes
- Enables banks to maintain core lending activities that are often prerequisites to gaining investment and commercial banking business
- Benefits reinforced by issuer expansion across the U.K., Europe, North America, and Asia

Past performance is no guarantee of future results. Diversification does not eliminate the risk of experiencing investment loss.

Regulatory Capital Relief securities offer investors a diversified pool of performing collateral with strong credit quality

Typical Reference Portfolio Characteristics Collateral Originated with the intention to be held Description on the issuing bank's balance sheet Performing at the time of security issuance Remain part of the bank's core loan portfolio after issuance Credit BBB to BB weighted average Quality Individual exposures range from AA to B-; no CCC+ or below · Limits on the size of individual and aggregate exposures to sub-investment grade borrowers Diversification Geographic Guidelines Sector Borrower

Security Reference Portfolio1



The investments described herein are noted for illustration purposes only and are included to illustrate the way in which the Fund would invest in certain securities. It should not be assumed that this example or future investments will be profitable. If any assumptions used do not prove to be true, results may vary substantially. Diversification does not eliminate the risk of experiencing investment loss. Characteristics are based on the composition of the collateral pool at issuance in June 2021. ²Credit quality based on issuing bank's internal rating methodology.

ARROWMARK FINANCIAL CORP. (BANX)

Unique issuer alignment and investment characteristics

Banks are Incentivized to Maintain Disciplined Underwriting Processes and Standards

Issuing Bank Retention

- Unhedged exposure outside the security structure
- Senior tranche
- A portion of the tranche(s) sold to investors

Security Attributes Align with Investors' Objectives

Coupon

- · Floating rate
- Comprised of a 3-month base rate plus a contractual spread
- Paid/distributed quarterly

Duration

0.25 years

Expected Maturity

. 3 to 5 years for new issues

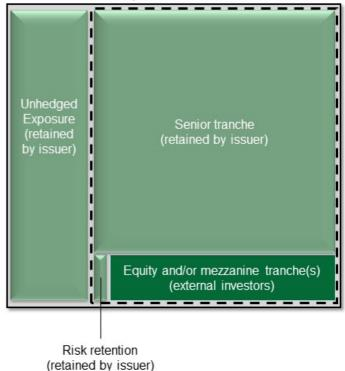
Issuer

- Established global financial institutions
- Historical issuance primarily from U.K. and Eurozone banks
- Recent expansion to banks in North America and Asia

Denotes the regulatory capital relief security

The above characteristics are hypothetical and do not represent a particular investment.

Security Reference Portfolio



Risk sharing an effective tool for Banks' balance sheet management

	Under Basel II (\$mm)	Under Basel (\$mm)	Under Basel III with a Regulatory Capital Relief Transaction (\$mm)	
Reference Portfolio	\$1,000	\$1,000	\$1,000	1
Risk-Weighted Assets	\$1,000	\$1,000	\$500	1
Portfolio Yield to the Bank (assumes 5% weighted average coupon)	\$50	\$50	\$50	Reduced by
Coupon Paid to Investors	n/a	n/a	-\$9	50%
Bank Cost of Capital	-\$34.8	-\$42.6	-\$36.3	
Net Interest Margin	\$15.2	\$7.4	\$4.7	1
Tier 1 Capital Ratio	4.0%	10.5%	10.5%	
Required Tier 1 Capital	\$40	\$105	\$52.5	1 1
Return on Tier 1 Capital	38.0%	7.0%	9.0%]
	capital negati	e in required tier 1 ively impacts a irn on capital	Return on Tier 1 Capital incre +27% from 7.0% to 9.0% •\$52.5mm of Tier 1 Capital ca redeployed	

The above example is hypothetical and does not represent the economics of a particular bank. Small changes to any of the assumptions incorporated in the example may lead to a significant change in outputs. Assumptions in the example include: 1) 100% risk weighting for exposures to corporate credit; 2) 50% reduction in risk weighted assets for the bank through the issuance of a regulatory capital relief security with a \$90mm equity tranche and 10% coupon; 3) 5% weighted average coupon for the reference portfolio; 4) 3% debt cost of capital and 15% equity cost of capital.



Statement of Assets and Liabilities (unaudited)

	M	arch 31, 2023	Dece	ember 31, 2022
Assets				
Investments in securities, at fair value cost: \$199,795,637				
and \$214,753,899 respectively)	\$	186,567,365	S	203,609,309
Interest and dividends receivable		3,353,533		3,248,923
Foreign cash (cost: \$25,704 and \$21,298 respectively)		21,746		25,763
Cash		73,336		369,655
Unrealized appreciation on forward currency exchange contracts		-		-
Prepaid assets	0	1,038,288	90	1,245,974
Total assets		191,054,268	97	208,499,624
Liabilities				
Loan payable		43,400,000		55,600,000
Dividends payable				3,480,287
Investment advisory fee payable		823,746		917,926
Loan interest payable		14,140		46,797
Unrealized depreciation on forward currency exchange contracts		154,455		398,251
Excise Tax Payable				246,963
Accrued expenses payable		114,463		150,339
Total liabilities		44,506,804	20	60,840,563
Net Assets	\$	146,547,464	S	147,659,061
Net Assets consist of:				
Common stock at par (\$0.001 per share)	5	7,107	5	7,103
Paid-in-Capital		156,791,045		156,477,201
Total distributable earnings / (loss)		(10,250,688)		(8,825,243)
Net Assets	S	146,547,464	S	147,659,061
Net Asset Value Per Share:				
Common Stock Shares Outstanding		7,106,557		7,102,626
Net asset value per common share	S	20.62	S	20.79
Market price per share	S	18.00	S	17.04
Market price premium/(discount) to net asset value per share		-12.71%	-	-18.04%

Statement of Operations (unaudited)

		For The Three Months Ended March 31, 2023	
Investment Income			
Interest	S	6,599,658	
Dividends		101,417	
Origination fee income		31,977	
Other income (service fees and due diligence fees)		35,162	
Total Investment Income		6,768,214	
Expenses			
Investment advisory fees		823,746	
Interest expense		918,060	
Directors' fees		97,644	
Transfer agent, custodian fees and administrator fees		85,115	
Bank administration fees		72,592	
Professional fees		74,675	
Investor relations fees		58,149	
Delaware franchise tax		16,091	
Excise Tax		-	
Insurance expense		14,136	
Valuation fees		51,604	
Miscellaneous fees (proxy, rating agency, etc.)		167,548	
Total expenses		2,379,360	
Net Investment Income		4,388,854	
Realized and Unrealized Gain / (Loss) on Investments and Foreign Currency Tran	saction	s	
Net realized gain / (loss) on investments		(106,693)	
Net realized gain from forward foreign currency contracts		(140,205)	
Net realized gain / (loss) from foreign currency translations		(704,738)	
Net change in net unrealized appreciation / (depreciation) on investments		(2,083,681)	
Net change in unrealized appreciation / (depreciation) on forward currency contracts		243,796	
Net change in unrealized appreciation / (depreciation) on foreign currency translations		(4,969)	
Net realized and unrealized gain/(loss) on investments, forward foreign			
currency contracts and foreign currency translations		(2,796,490)	
Net Increase in Net Assets Resulting From Operations	S	1,592,364	

Financial Highlights (unaudited)

	For The Three Months Ended March 31, 2023	
Per Share Operating Performance	12	
Net Asset Value, beginning of period	S	20.79
Net investment income ⁽¹⁾		0.62
Net realized and unrealized gain (loss) on investments	- 10	(0.40)
Total from investment operations		0.22
Less distributions to shareholders		
From net investment income	33	(0.39)
Total distributions		(0.39)
Net asset value, end of period	S	20.62
Per share market value, end of period	S	18.00
Total Investment Return (2)		
Based on market value	- 19	8.08%
Based on net asset value		1.48%
Ratios and Supplemental Data		
Net assets, end of period (in millions)	S	146.5
Ratios (as a percentage to average net assets):		
Expenses before waivers (3)(4)*		6.55%
Expenses after waivers (5)*		6.55%
Net investment income ^{(6)*}		12.09%
Portfolio tumover rate **		2%
Revolving Credit Agreement		
Total revolving credit agreement outstanding (000's)	S	43,400
Asset coverage per \$1,000 for revolving credit agreement (7)	22	4,377

Based on the average shares outstanding during quarter.
 Reflects reinvestment of distributions at the price obtained under the Dividend Reinvestment Plan. Total return does not include sales load and offering expenses and are not annualized.
 Excluding interest expense, the ratio would have been 4.02%.
 Ratio of expenses before waivers to average managed assets equals 4.85%.
 Ratio of expenses after waivers to average managed assets equals 4.85%.
 Ratio of not investment income to average managed assets equals 8.94%.

⁽⁷⁾ Calculated by subtracting the Company's total liabilities (excluding the loan) from the Company's total assets and dividing the amount by the loan outstanding in 000's.

Annualized

^{**} Not-annualized



Key Fund Personnel

SANJAI BHONSLE | CHAIRMAN & CEO

Mr. Bhonsle was elected Chairman & CEO of ArrowMark Financial Corp. in February 2020.

Mr. Bhonsle joined ArrowMark Partners in October 2012 and serves as Partner and Portfolio Manager for ArrowMark's Partners leveraged loan investments and collateralized loan obligation funds. Prior to joining the firm, he founded MB Consulting Partners in 2009, where he specialized in financial and operational restructuring advisory to stressed and distressed middle-market companies. With more than 10 years of restructuring experience, he has led several assignments across various industries.

Sanjai was a Senior Portfolio Manager at GSO Capital Partners, a subsidiary of The Blackstone Group, and member of the Investment and Management Committee (2005-2009). Prior to joining GSO Capital Partners, Sanjai was an Assistant Portfolio Manager for RBC Capital Partners' debt investment group and was a member of the Investment Committee (2001-2005). He also led the group's restructuring efforts related to distressed investments and represented the firm's interests on creditor committees. From 1999-2001, Sanjai was a Senior Investment Analyst at Indosuez Capital Partners. Sanjai received a bachelor's degree in Mechanical Engineering from the University of Wisconsin - Madison and an MBA from the Eli Broad Graduate School of Management at Michigan State University.

DANA STAGGS | PRESIDENT

Mr. Staggs leads the private direct lending strategy at ArrowMark and is a team member of ArrowMark's Capital Solution's Group where he sources, structures, and manages non-control private equity and private debt instruments. Prior to joining ArrowMark Partners in 2017, he worked in similar capacities at firms to include Goldman Sachs & Co., Barclays Private Credit Partners LLC and GE Capital. Mr. Staggs previously served over 10 years as a surface warfare officer in the U.S. Navy, having attained the rank of Lieutenant Commander. He earned a Bachelor of Science degree in Physics from the United States Naval Academy and an MBA from The Mason School of Business at the College of William and Mary.

Key Fund Personnel

PATRICK J. FARRELL | CHIEF FINANCIAL OFFICER

Mr. Farrell was re-elected as ArrowMark Financial Corp.'s Chief Financial Officer in February 2020. He has served in this role since April 2014. Mr. Farrell is responsible for all financial and accounting activities at ArrowMark Financial.

Mr. Farrell has served as Chief Financial Officer at StoneCastle Partners, LLC since 2014. Mr. Farrell has served as a Director of StoneCastle Trust Co. since January 2021. He has over thirty-eight years of hands-on management experience in finance and accounting, specifically focused on domestic and off-shore mutual funds, bank deposit account programs, investment advisory and broker dealer business.

Previously, Mr. Farrell was CFO/COO of the Emerging Managers Group, LP, a specialty asset management firm focused on offshore mutual funds. Prior to that, Pat was CFO at Reserve Management. Earlier in his career, Pat held financial positions at Lexington Management, Drexel Burnham Lambert, Alliance Capital and New York Life Investment Management, all focused on investment advisory activities. He began his career as an auditor at Peat Marwick Mitchell & Co. in New York. Pat holds a BS in Business Administration-Accounting from Manhattan College.

Mr. Farrell is a Certified Public Accountant in New York State and a member of the American Institute of Certified Public Accountants.

RICK GROVE | CHIEF COMPLIANCE OFFICER

Mr. Grove was elected Chief Compliance Officer of ArrowMark Financial Corp. in February 2020.

He is a Principal and Chief Compliance Officer at ArrowMark Partners. He is also the Vice President, Chief Compliance Officer and Secretary for Meridian Fund, Inc. Before joining ArrowMark Partners in 2008, he was Vice President and Chief Compliance Officer for Black Creek Global Advisors (2007-2008). Prior to that position, Rick served as Vice President and Chief Compliance Officer for Madison Capital Management (2005-2007), Assistant Vice President and Director of Compliance at Janus Capital Group (1993-2005), and Fund Accountant for Oppenheimer Funds (1992-1993). Rick graduated from the University of Wyoming with a bachelor's degree in Accounting.



NASDAQ: BANX

100 Fillmore Street, Suite 325 Denver, Colorado 80206 303.398.2929 MAIN ir.arrowmarkfinancialcorp.com



443 N. Willson Avenue, Bozeman, Montana 59715 877.855.3434 www.destracapital.com